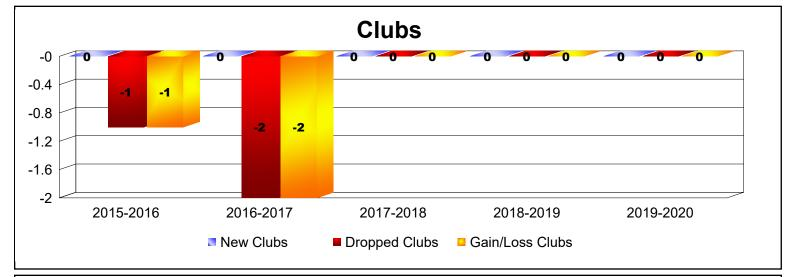
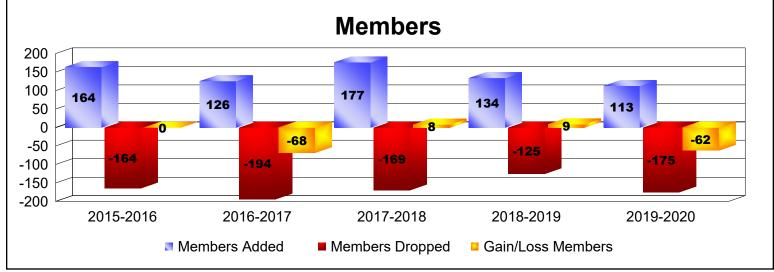
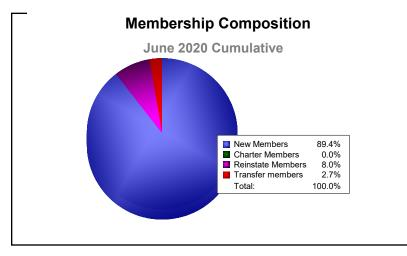
District 25 A

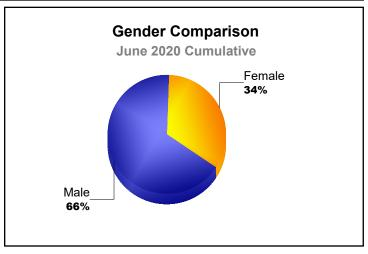
As of June 2020 Cumulative

Year	New Clubs	Dropped Clubs	Gain/ Loss Clubs	New Members	Charter Members	Reinstate Members	Transfer Members	Total Member Added	Total Members Dropped	Gain/ Loss Members
2015-2016	0	-1	-1	131	1	27	5	164	-164	0
2016-2017	0	-2	-2	115	0	9	2	126	-194	-68
2017-2018	0	0	0	152	2	13	10	177	-169	8
2018-2019	0	0	0	115	0	10	9	134	-125	9
2019-2020	0	0	0	101	0	9	3	113	-175	-62
Average	0	-1	-1	123	1	14	6	143	-165	-23









MBR0065 Page 1 of 1 7/7/2020 3:39:11AM